




JHM-802 Bluetooth wireless remote control Smart phone camera Shutter





























Product information:

Model:JHM-802 Smart Bluetooth Remote Shutter Rechargeable battery

Communication:Bluetooth Version.3.0

Transmit frequency: 2.4GHz-2.4835GHz

Communication distance:10m(30ft)

Battery life:CR2030*1 cell/about 6 months under working in 10 times a day

Dimension:48mm*30mm*10mm

Weight:27g

Color:Red,white,black,green,blue,yellow

Package Size:97mm*58mm*26mm

Compatibility list:iphone 5S/5C/5/4S/4,ipad4/3/2/mini/Air

ipad with Retina Display, ipod touch 4th geberation or newer

Samsung Galaxy S2/S3/S4+/S5,Note1/2/3+/Tab2,Note8/10.1+,Moto

X/Nexus4/5/7+/Xiaomi 1S/2S/3+

Sony Xperia S/HTC New one and X+/Other android phon

Using Manual

1. Paring

- 1). Turn on the shutter by switching the ON/OFF button, the shutter will enter into paring mode and indicator LED starts flash quickly at the same time.
- 2). Activate the Bluetooth function on your phone and sourcing the device around.
- 3). Select the device of "Shutter" from the list and paring will be finished automatically in few seconds.

2. Select APP

Use inbuilt camera APP to taking the photos via "Shutter" or you can download the APP "Camera 360" from APP Store if inbuilt camera cannot be supported, check the compatible device and APP in following instruction.

3. Shooting

Select a correct APP and press the proper button on the shutter for iOS and Android phones to taking the photos.

Smart Bluetooth Remote Shutter





Website:

http://www.jhmelec.com/JHM-802-Bluetooth-wireless-remote-control-camera-shutter

Email: john@jhmelec.com Mobile: 86-13631554844

Skype: johnhejiangzhou